ultraframe



Window & Door Products

Orangery Products

Glazed Extension Products

Conservatory Products

Skylight Products



If you are considering extending your home - whether through the addition of a conservatory or extension - then you should consider Livin room from Ultraframe

Livin Room is the best of both worlds, combining the light and sky of a conservatory with the walls and ceiling of an extension.

Livin Room is truly multi-functional, creating a pleasant and relaxing space for meditation or it can be a 'full on' family room. Livin Room offers more, lots more than either a conservatory or an extension. Consider these benefits when choosing Ultraframe's Livin Room which features the Classic roofing technology.

- Enjoy the light from a conservatory with the feel of an extension providing greater overall value and the best of all worlds.
- · Creates a whole new dynamic to the space a 'real room/living room' feel.
- You can maintain light and space by using windows all round OR have brick piers to give a greater sense of solidity.
- A holistic 10 year guarantee is issued to your chosen retailer.
- · Better thermal efficiency when compared to a standard conservatory.
- This real room/living room feel means more styling and furnishing options and the perimeter ceiling is perfect for down lighters.

And lets not forget outside, the bit your neighours see...

 Change the visual dynamics externally too by using Cornice for a smooth finish at the wall/roof interface.











HOW WE TRANSFORM A CONSERVATORY INTO A LIV<u>IN</u> ROOM

Outside



The starting point is the Ultraframe Classic roof with window frames all round sat on a traditional dwarf wall.



By the prudent use of more masonry at the corners and different window frame layouts and Ultraframe's Cornice, the whole look starts to change.

Inside



The standard glass roofed conservatory is bright and airy - this is the start point on the journey



And now, the Liv<u>in</u> Room steelwork framework is added and plastered to create a perimeter ceiling, perfect for down lighters.

Combine this with plastered dwarf walls and piers to give a feeling of solidity.



The further insertion of another masonry pier divides the elevation into two and the swap from frames to french doors or patio doors creates a whole new dynamic.



And ultimately you can open up the front of your new cross over extension by using bi folding doors. A stunning transformation.




Change the design from dwarf walls to full height side glazing in the form of French doors or patio doors and you have the conservatory that thinks its an extension



And now with bi-folding doors - $\mathrm{Livi}\underline{n}$ Room takes on its ultimate form. Stunning.

NOW FOR THE TECHNOLOGY...

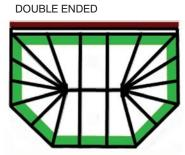
Liv<u>in</u> Room uses an Ultraframe Classic glazed roof to which is attached a steel work ladder system at eaves and glazing bar positions. This is then plasterboarded and plaster skimmed to form a perimeter ceiling.



Here are just some of the shapes we can offer Livin Room in

Victorian Options










Lighting Layouts

Into the 12.5mm plasterboard, can be inset down lighters.

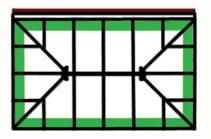
The ladder steelwork framework provides the perfect vehicle to transport wiring back to the dwelling's electrical circuit.



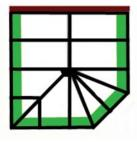
Georgian Options

STANDARD

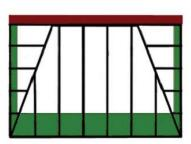
DOUBLE ENDED



HYBRID



Lean-to



We also offer



Glazed Extensions



Conservatories



Composite Windows





www.kjmgroup.co.uk