





Contents

- 05. Choosing Solidor
- 06. Security
- 08. Colour Options
- 10. The Solidor Promise
- 12. Italia Collection
- 21. London
- 22. Alnwick
- 23. Edinburgh
- 24. Berkeley
- 25. Conway
- 26. Ludlow
- 28. Nottingham
- 29. Harlech
- 30. Tenby
- 31. Beeston
- 32. Flint
- 34. Stafford
- 35. Windsor
- 35 Thornbury
- 36. French Doors
- 38. Stable Doors
- 40. Side Panels
- 42. Glass Options
- 46. Accessories
- 49. Finishing Options

Introduction

The Solidor Collection is an outstanding range of industry leading, solid laminate, timber core composite doors. Each Solidor exceeds building regulation requirements and combines traditional and contemporary styling with a full range of Secured by Design locking which provides a stunning, high quality and secure entrance to any home.

With a thickness of 48mm, a Solidor door is nearly 10% thicker than most alternatives. Each unique solid timber core is completely encapsulated within a highly durable plastic edge banding and two thermo plastic door skins. This means that your customer will never have to worry about painting or varnishing their Solidor.

These doors are exclusively available in the widest range of styles and frame colour options, (20 colours available, please see page 10) with the option of a mobility threshold, making it the perfect solution for easy wheel or push chair access. We offer a comprehensive range of matching combination frames are available with either glass, matching composite side panel or quarter panels, that will complement the look of any property.

Solidor composite doors are manufactured to the highest standards. We hold BSI Kite mark accreditation BSI ISO 9001 for quality management, BSI EN1279 for insulating glass units.

We are also PAS24:2016 certified, hold CE Marking and Secured by design licences, are members of the prestigious GGF and Association of Composite Doors.

Choosing Solidor®

We understand, that knowing your home and family are protected, is a major factor when choosing your new doors.

You can rest assured that with our door construction, coupled with our unique, reinforced door frame and Secured by Design locking systems, your property will be as safe as can be when you choose Solidor.

The Comparison



A typical foam filled construction

PAS 24
- 2016
CERTIFIED

7/10 COMPOSITE DOORS ARE
NOT PAS24:- 2016 READY,
SOLIDOR IS!

- Only a small section of the door is actually solid.
- Thermally good, but foam filled so not solid, nor secure.
- Gel coated GRP may be strong but it scratches very easily and can be cut through.
- Most other doors have frames containing lead stabilisers.
- The frames are only 3 chambers thick and use valuable steel or aluminium reinforcements.
- Can be cut through in 90 seconds



Solidor construction

- Lead free, 5 chamber profile with 100% recycled reinforcing.
- Thermally efficient Solid Timber Core.
- Robust through colour thermo plastic skins.
- Realistic wood grain effect or smooth finish.
- Optional integral mobility access aluminium threshold.

To see our security test video visit www.solidor.co.uk/tv











Security

The **most secure** composite door on the market







Lock options

The largest deadbolt in the UK

Our exclusive Avantis Secured By Design lock gives you the industry's largest 25.4mm dead bolt for added security. It also has built in compression and dampeners to give the smoothest operation on the market.

Key operated multi

If you don't want a handle on your door, you can choose our key operated multi point lock. Cylinder approximately 1060mm from the floor.

Key operated slam shut auto

Activates and locks the door automatically once the door is shut. Comes with a thumb turn cylinder as standard, Cylinder approximately 1060mm from the top of the door

Heritage automatic slam shut

The aesthetics of a traditional rim latch, but incorporating the latest high security multipoint lock, which activates and locks the door automatically once the door is shut. Comes with a thumb turn cylinder as standard, Cylinder approximately 730mm from the top of the door.

Yale Key free

No keys, no hassle, no fuss, all you have to do is remember your PIN number.

The Yale Keyless digital lock lets you choose how you want to open your door. PIN Code, Remote Fob and even from your smartphone when connected to a smart home system. - *Module for smart home system not included.

Supreme security accreditations

Solidor have obtained the highest standards of security and quality

The only hard wood core composite door on the market











ULTION



Fitted on every Solidor as standard

STAYS LOCKED

ULTION MAKES THE UK'S MOST SECURE COMPOSITE DOOR EVEN MORE BURGLAR PROOF

When it detects attack, a hidden lock within the Ultion automatically engages, so that even when snapped twice nothing gets past it. Leaving a key on the inside of the lock won't affect its performance either.

Ultion has passed tests that even the finest 3 star locks can't achieve, making it the UK's best and most secure lock guaranteed.

£1000 GUARANTEE



IF AN INTRUDER BREAKS INTO YOUR HOME BY SNAPPING ULTION WILL PAY YOU £1000







Watch the Ultion v's a standard cylinder video at www.solidor.co.uk/tv

Choose from 11,000+ Colour Options

We offer the *largest range* of colours from stock in the UK. Choose from *20 colours* inside and/or outside of the door, with *18 frame combinations*.

RAL Colour Match

for Solidor Door Skins

White Skins - RAL 9016

Blue Skins - RAL 5011

Green Skins - RAL 6009

Red Skins - RAL 3011

Black Skins - RAL 9005

Anthracite Grey - RAL 7016

French Grey - RAL 7001

Rich Aubergine - RAL 4007

Painswick - RAL 7038

Cream - RAL 9001

Foiled White - RAL 9010

Schwarzbraun - RAL 8022

Chartwell Green

RAL 6021 (not a perfect match) or BS14C35 Iceplant Green

Duck Egg Blue

BRITISH STANDARD RANGE 4800/5252 REF 20-C-33

Irish Oak - Foiled Material

Golden Oak - Foiled Material

Rosewood - Foiled Material

Walnut - Foiled Material

Peacock Blue - BS381C103

Golden Sand - - RAL 1002


Available as a door and/or a frame option

Be inspired...

Introducing 2 brand new colour finishes for your Solidor. The best colour for your door depends a lot on the style of your house, but as a guide, traditional homes generally suit rich colours such as Peacock Blue, while modern homes suit more contemporary shades, such as warm greys or our 'Golden Sand'

With Solidor, you can mix and match! For example, Chartwell Green on White outer frame with Duck Egg Blue on French Grey door.





8 solidor.co.uk

*Due to the limitations of the lithographic printing process, colour samples may not be an exact match to actual doors. Luxury Range Luxury Range Luxury Range Chartwell Green French Grey Irish Oak Premium Range Premium Range Luxury Range **Foiled White** Schwarzbraun Black **Rich Aubergine** * Premium Range Premium Range Premium Range Cream Rosewood **Anthracite Grey** Premium Range Standard Range Standard Range Golden Oak Green Blue Standard Range Standard Range Standard Range Black White Red

The Solidor Promise

At Solidor we are committed to doing our part in helping the environment, believing that the future of our planet is important, not only for ourselves, but for the future of our children. With many industry firsts already, we are always looking to pioneer greener products and methods.

That's why we minimise our waste and run an extensive recycling programme. We recycle all of our packaging, polystyrene, cardboard, PVC-u, timber, paper, aluminium and steel. All of the timbers used in our doors are harvested from forests which are managed to meet the social, economic and ecological needs of present and future generations.

Our Green Credentials

Timber can make a significant contribution to sustainable construction

- 1. Wood is naturally renewable
- 2. It is independently certified to be sourced from sustainably managed forests
- 3. Doors with timber cores save energy
- 4. They last longer
- 5. They add to our quality of life
- 6. They have fewer environmental impacts than other materials
- 7. Complies with minimum U-value requirements for building regulations



- 100% recycled thermally efficient reinforcing system
- 5 chamber lead free thermally efficient profile
- Extensive recycling programme
- Door can be recycled at the end of its useful life, not destined for land fill
- Fully manufactured in the UK to minimise our carbon footprint
- Lead free door skins and edge banding



CONTEMPORARY

Italia Collection

The Italia collection from Solidor, is a new generation of truly contemporary designs which will add a touch of style to your home. Carefully designed and crafted from the finest materials, every door in the Italia collection has a definite style inspired by the Italian passion for design.

Each door is handmade in Staffordshire, ensuring the finished product is of an outstanding quality and made as individual as can be. Choose from a range of glass styles and door furniture which have been carefully chosen with the latest fashion and designs in mind. All of the doors in the Italia Collection are also available with Warwick Glass - hand made so no two pieces are ever the same.

As with any product from Solidor, you can be assured of the outstanding quality of our solid laminate 48mm timber core composite doors which combine modern styling with high security locking systems.

Milano

Milano in Anthracite Grey with ES3 1800 door handle and key only security locking option All Italia doors are available with or without grooves



Brescia

Brescia in French Grey with ES3 1800 door handle and key only security locking option



Genoa

Genoa in Golden Oak, ES3 800 door handle and key only security locking option.

Sorrento

Sorrento in Cream with ES3 400 door handle and key only security locking option





Red	Green	Blue	Black	White	Duck Egg Blue	Walnut	Irish Oak	Rich Aubergine	Chartwell Green
French Grey	Foiled White	Anthracite Grey	Golden Oak	Schwarzbraun	Rosewood	Cream	Peacock Blue	Golden Sand	Painswick

Amalfi

Amalfi in Golden Sand with Matrix glass and ES21 door handle



Modena

Modena in Anthracite Grey with ES24 door handle and key only security locking option



Siena

Siena in Luxury Walnut with ES23 door handle, abstract glass and key only security locking option



Pisa

Pisa in Chartwell Green with ES23 door handle, abstract glass and key only security locking option



Parma

Parma in Schwarzbraun, with ES3 1800 door handle, Potomac glass and key only security locking option

All Italia doors are available with or without grooves



Messina

Messina in Rosewood, ES3 800 door handle and key only security locking option



Venice

Venice in Peacock Blue and Warwick glass with ES3 1800 door handle and key only security locking option

Garda

Garda in Painswick, with ES24 door handle, solid stainless steel knocker, Satin glass and key only security locking option





Red	Green	Blue	Black	White	Duck Egg Blue	Walnut	Irish Oak	Rich Aubergine	Chartwell Green
French Grey	Foiled White	Anthracite Grey	Golden Oak	Schwarzbraun	Rosewood	Cream	Peacock Blue	Golden Sand	Painswick

Palermo

Palermo in Luxury Walnut with ES3 1800 door handle*



Naples Naples in Schwarzbraun

Naples in Schwarzbraun with Bullseye glass. Chrome finish handle with multipoint locking option.

Biella

Biella in Foiled White with chrome lever handle and multi point locking





Rimini

Rimini in Irish Oak, with ES3 1800 door handle, Satin glass and key only security locking option All Italia doors are available with or without grooves



Roma

Roma in Golden Sand with Bullseye glass, ES21 door handle and key only security locking option



Monza

Monza in Painswick with ES21 door handle, Satin glass and key only security locking option

Ancona Solid

Ancona Solid in Golden Oak with ES3 1800 door handle and key only security locking option





Red	Green	Blue	Black	White	Duck Egg Blue	Walnut	Irish Oak	Rich Aubergine	Chartwell Green
French Grey	Foiled White	Anthracite Grey	Golden Oak	Schwarzbraun	Rosewood	Cream	Peacock Blue	Golden Sand	Painswick

Bologna

Bologna in Painswick with Bullseye glass,
ES 24 door handle and key only security locking option



Turin

Turin in Chartwell Green with Abstract glass, Chrome finish handle and multi point locking



Ancona

Ancona in Cream and CTB18.1 glass with EK53 door handle and key only security locking option



Verona Solid in Duck Egg Blue with ES3 1800 door handle and key only security locking option. Available with grooves





Contemporary Italia Glass (see pages 42-45)

	Gard	Ja Pius	Anco Anco	ona Biel	is Agg	Aleg Dally	, dec	Mila	,no 480	6 de	6.12s	, bou	is sier	na Sore	ento Turi	y Nor	12 Parc	na Rimini
Abstract																		
Brilliante																		
Bullseye																		
CFT 2.1																		
Clarity - Gold only																		
CTB 17.1																		
CTB 19.1																		
Diamond Glass																		
Elegance																		
Etched Squared																		
Jewel																		
Linear																		
Matrix																		
Modena																		
Park Lane Bespoke																		
Potomac																		
Prarie																		
Quad Glass																		
Reflections																		
Royale																		
Simplicity																		
Trio Square Glass																		

Diamond Glass available in Red / Black / Butterscotch / Black and White Quad Glass available in Red / Black / Blue / Grey Trio Square Glass available in Red / Black / Blue / Butterscotch / Green / Grey / Sea Green

solidor.co.uk

Contemporary Italia Accessories

Designer handle range for our key only operated and slam shut auto locks

With all of our designer handles, the inside of the door will be fitted with the EK53 pull unless a back to back option is chosen at an additional cost

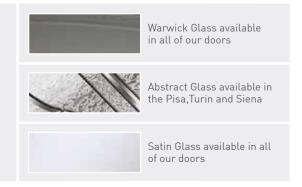


This information is intended for illustration purposes only and may be subject to change for reasons beyond our control. As a consequence this brochure should be used for guidance only.

Pilkington Texture Glass Warwick™

This design is unique amongst our patterns because it is produced using a different manufacturing method. Pilkington Texture Glass Warwick $^{\text{TM}}$ is a random pattern that is added along the central portion of the pane and this has implications when cutting the glass down into finished sizes. It is possible, if a pane is small enough, it could be cut with no evidence of the pattern at all.

None of the Pilkington patterns are designed to have an orientation (an up side) but care needs to be taken with adjacent panes that the pattern direction is maintained. There is a linear nature to Pilkington Texture Glass WarwickTM and so householders should be aware that there could be aesthetic implications when choosing this design. Also, for the glass supplier the result may be that this pattern is less accommodating when cutting and may result in a greater proportion of selvedge from the original glass plate.





London Its timeless beauty is down to its most distinguishing feature; the arched glazed panel

London - Peacock Blue - Caledonian Rose

Glass Options

(see pages 42-45)

NEW GLASS	CTB 12.3	GB (White)
Caledonian Rose	CTB 12.3BG	Jewel
Handed	CTB 17.1	Potomac
Dorchester	CTB 17.2	Prairie
Etched Squares	CTB 18.1	Quad (Black)
Linear	CTB 19.1	Quad (Blue)
London Etch	CTB 19.2	Quad (Grey)
Border	CTL 3.1	Quad (Red)
Matrix	CTL 6.1	Reflections
Modena	CTL 31.1B	Royale
Park Lane	CTL 31.2B	Simplicity
Bespoke	Diamond	Square Lead
Zinc Art Star	(Black & White)	Star Black
	Diamond (Black)	Star Clear
Abstract	Diamond	Trio Square (Red)
Blind	(Butterscotch)	Trio Square
Brilliante	Diamond (Red)	(Black)
CFT 2.1	Diamond Lead	Trio Square (Blue)
CFT 2.2	Duplex B2B	Trio Square
CGB - B	- Geo Cassette	(Butterscotch)
CGB - F	Elegance	Trio Square (Green)
Clarity	GB (Brown)	Trio Square (Grey)
CSB 5.1FT	GB (Oak)	Trio Square
		(C C)



CTB 12.1

London Golden Sand - Satin



GB (Rosewood)

London French Grey - Park Lane



(Sea Green)

	Lond	lon
Golden	Oak -	Dorchester

Red	Green	Blue	Black	White	Duck Egg Blue	Walnut	Irish Oak	Rich Aubergine	Chartwell Green
French Grey	Foiled White	Anthracite Grey	Golden Oak	Schwarzbraun	Rosewood	Cream	Peacock Blue	Golden Sand	Painswick

Alnwick Makes for a great alternative to traditional designs and allows maximum natural light

Alnwick - Schwarzbraun - Park Lane

Glass Options

(see pages 42-45)

NEW GLASS	CTB 12.3	GB (White)
Caledonian Rose	CTB 12.3BG	Jewel
Handed	CTB 17.1	Potomac
Dorchester	CTB 17.2	Prairie
Etched Squares	CTB 18.1	Quad (Black)
Linear	CTB 19.1	Quad (Blue)
London Etch	CTB 19.2	Quad (Grey)
Border	CTL 3.1	Quad (Red)
Matrix	CTL 6.1	Reflections
Modena	CTL 31.1B	Royale
Park Lane	CTL 31.2B	Simplicity
Bespoke	Diamond	Square Lead
Zinc Art Star	(Black & White)	Star Black
	Diamond (Black)	Star Clear
Abstract	Diamond	Trio Square (Red)
Blind	(Butterscotch)	Trio Square
Brilliante	Diamond (Red)	(Black)
CFT 2.1	Diamond Lead	Trio Square (Blue)
CFT 2.2	Duplex B2B	Trio Square
CGB - B	- Geo Cassette	(Butterscotch)
CGB - F	Elegance	Trio Square (Green)
Clarity	GB (Brown)	Trio Square (Grey)
CSB 5.1FT	GB (Oak)	Trio Square
CTB 12.1	GB (Rosewood)	(Sea Green)



Alnwick Anthracite Grey - Satin



Alnwick Rich Aubergine - Warwick



Alnwick Chartwell Green - Modena

 Red
 Green
 Blue
 Black
 White
 Duck Egg Blue
 Walnut
 Irish Oak
 Rich Aubergine
 Chartwell Green

 French Grey
 Foiled White
 Anthracite Grey
 Golden Oak
 Schwarzbraun
 Rosewood
 Cream
 Peacock Blue
 Golden Sand
 Painswick

Edinburgh

A wonderful alternative to the classic Victorian four panel door style, thanks to its two elongated glazed units



Berkeley Contains two immaculately styled glazed units to help entice the natural light of the sun

Berkeley - Red - Matrix

Glass Options

(see pages 42-45)

NEW GLASS		CTB 12.3		GB (White)			
Caledonian Rose		CTB 12.3BG		Jewel			
Handed		CTB 17.1		Potomac			
Dorchester		CTB 17.2		Prairie			
Etched Squares		CTB 18.1		Quad (Black)			
Linear		CTB 19.1		Quad (Blue)			
London Etch		CTB 19.2		Quad (Grey)			
Border		CTL 3.1		Quad (Red)			
Matrix		CTL 6.1		Reflections			
Modena		CTL 31.1B		Royale			
Park Lane		CTL 31.2B		Simplicity			
Bespoke		Diamond		Square Lead			
Zinc Art Star		(Black & White)		Star Black			
		Diamond (Black)		Star Clear			
Abstract		Diamond		Trio Square (Red)			
Blind		(Butterscotch)		Trio Square			
Brilliante		Diamond (Red)		(Black)			
CFT 2.1		Diamond Lead		Trio Square (Blue)			
CFT 2.2		Duplex B2B		Trio Square			
CGB - B		- Geo Cassette		(Butterscotch)			
CGB - F		Elegance		Trio Square (Green)			
Clarity		GB (Brown)		Trio Square (Grey)			
CSB 5.1FT		GB (Oak)		Trio Square (Sea Green)			
CTB 12.1		GB (Rosewood)					







Berkeley Walnut - Caledonian Rose



Berkeley Duck Egg Blue - Dorchester



GB (White)

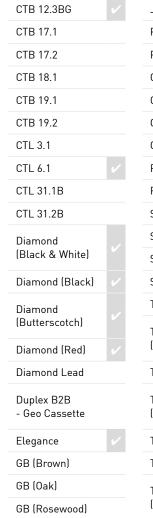
Conway Sympathetically styled to complement most properties, from period to modern

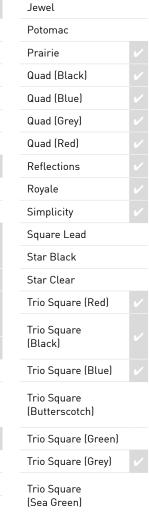
Conway 3 - Foiled White - Caledonian Rose

Glass Options

(see pages 42-45

NEW GLASS	CTB 12.3
Caledonian Rose	CTB 12.3B0
Handed	CTB 17.1
Dorchester	CTB 17.2
Etched Squares	CTB 18.1
Linear	CTB 19.1
London Etch	CTB 19.2
Border	CTL 3.1
Matrix	CTL 6.1
Modena	CTL 31.1B
Park Lane	CTL 31.2B
Bespoke	Diamond
Zinc Art Star	(Black & W
	Diamond (E
Abstract	Diamond
Blind	(Butterscot
Brilliante	Diamond (F
CFT 2.1	Diamond L
CFT 2.2	Duplex B2E
CGB - B	- Geo Cass
CGB - F	Elegance
Clarity	GB (Brown
CSB 5.1FT	GB (Oak)
CTB 12.1	GB (Rosew











Conway 1
Peacock Blue - Elegance



Conway 3Golden Sands - Diamond Black

Red	Green	Blue	Black	White	Duck Egg Blue	Walnut	Irish Oak	Rich Aubergine	Chartwell Green
French Grey	Foiled White	Anthracite Grey	Golden Oak	Schwarzbraun	Rosewood	Cream	Peacock Blue	Golden Sand	Painswick

Ludlow

This is our most popular door style which complements almost any property





Ludlow 2 - Painswick - London Etch Border

Ludlow 2 - Peacock Blue - Dorchester

Red	Green	Blue	Black	White	Duck Egg Blue	Walnut	Irish Oak	Rich Aubergine	Chartwell Green
French Grey	Foiled White	Anthracite Grey	Golden Oak	Schwarzbraun	Rosewood	Cream	Peacock Blue	Golden Sand	Painswick

Glass Options (see pages 42-45)

NEW GLASS		CGB - B		Diamond (Black & White)	~	Quad (Grey)	~
Caledonian Rose Handed		CGB - F		Diamond (Black)		Quad (Red)	
Dorchester		Clarity	~	Diamond (Butterscotch)		Reflections	
Etched Squares		CSB 5.1FT		Diamond (Red)		Royale	
Linear		CTB 12.1		Diamond Lead		Simplicity	~
London Etch Border		CTB 12.3		Duplex B2B - Geo Cassette		Square Lead	
Matrix		CTB 12.3BG		Elegance	V	Star Black	
Modena		CTB 17.1		GB (Brown)		Star Clear	
Park Lane Bespoke		CTB 17.2	~	GB (Oak)		Trio Square (Red)	
Zinc Art Star		CTB 18.1		GB (Rosewood)		Trio Square (Black)	
		CTB 19.1		GB (White)		Trio Square (Blue)	
Abstract	~	CTB 19.2	~	Jewel	V	Trio Square (Butterscotch)	
Blind		CTL 3.1		Potomac		Trio Square (Green)	
Brilliante	~	CTL 6.1		Prairie		Trio Square (Grey)	<u></u>
CFT 2.1		CTL 31.1B		Quad (Black)		Trio Square (Sea Green)	
CFT 2.2	~	CTL 31.2B	~	Quad (Blue)			



Ludlow 2 Rich Aubergine - Etched Square



Ludlow 2 Anthracite Grey - Brilliante



Ludlow 2 Golden Oak - Quad Grey

Nottingham A unique door with real appeal for traditional properties with arched features

Nottingham - Chartwell Green - Simplicity

Glass Options

CTB 12.3 CTB 12.3BG

NEW GLASS

Caledonian Rose

Handed	
папиеи	CTB 17.1
Dorchester	CTB 17.2
Etched Squares	CTB 18.1
Linear	CTB 19.1
London Etch	CTB 19.2
Border	CTL 3.1
Matrix	CTL 6.1
Modena	CTL 31.1B
Park Lane	CTL 31.2B
Bespoke Zinc Art Star	Diamond (Black & White)
	Diamond (Black)
Abstract	Diamond
Blind	(Butterscotch)
Brilliante	Diamond (Red)
CFT 2.1	Diamond Lead
CFT 2.2	Duplex B2B
CGB - B	- Geo Cassette
CGB - F	Elegance
	GB (Brown)
Clarity	
Clarity CSB 5.1FT	GB (Oak)

	(Oak)	and)
GB	(Rosewo	odJ
100	_	
ı		



GB (White)	
Jewel	
Potomac	
Prairie	
Quad (Black)	
Quad (Blue)	
Quad (Grey)	
Quad (Red)	
Reflections	
Royale	
Simplicity	
Square Lead	
Star Black	
Star Clear	
Trio Square (Red)	~
Trio Square (Black)	

Trio Square (Green
Trio Square (Grey)

Trio Square (Blue)

Trio Square (Butterscotch)

Trio Square (Sea Green)













Nottingham

Red - Quad Black

Harlech

Harlech 2 - French Grey - Zinc Art Star

Glass Options

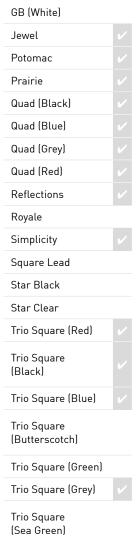
NEW GLASS		
Caledonian Rose Handed		
Dorchester		
Etched Squares		
Linear		
London Etch Border		
Matrix		
Modena		
Park Lane Bespoke	-	
Zinc Art Star		
Abstract		
Blind		
Brilliante		
CFT 2.1		
CFT 2.2	~	
CGB - B		
CGB - F		
Clarity	V	
CSB 5.1FT		
CTB 12.1		

CTB 12.3BG	
CTB 17.1	
CTB 17.2	
CTB 18.1	
CTB 19.1	
CTB 19.2	
CTL 3.1	
CTL 6.1	
CTL 31.1B	
CTL 31.2B	
Diamond (Black & White)	
Diamond (Black)	
Diamond (Butterscotch)	
Diamond (Red)	
Diamond Lead	
Duplex B2B - Geo Cassette	
Elegance	
GB (Brown)	
GB (Oak)	
GB (Rosewood)	

CTB 12.3









Harlech 2								
Walnut - CTB 17.2								

Red	Green	Blue	Black	White	Duck Egg Blue	Walnut	Irish Oak	Rich Aubergine	Chartwell Green
French Grey	Foiled White	Anthracite Grey	Golden Oak	Schwarzbraun	Rosewood	Cream	Peacock Blue	Golden Sand	Painswick

Harlech 2

Black - Diamond Black

Tenby



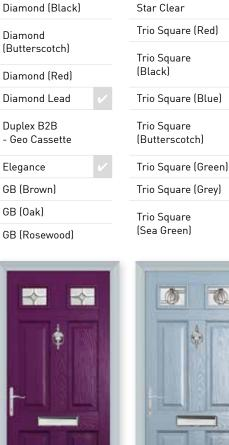
Tenby 4 - Schwarzbraun - Modena

Glass Options

NEW GLASS	CTB 12.3
Caledonian Rose	CTB 12.3BG
Handed	CTB 17.1
Dorchester	CTB 17.2
Etched Squares	CTB 18.1
Linear	CTB 19.1
London Etch	CTB 19.2
Border	CTL 3.1
Matrix	CTL 6.1
Modena	CTL 31.1B
Park Lane	CTL 31.2B
Bespoke	Diamond
Zinc Art Star	(Black & White)
	Diamond (Black
Abstract	Diamond
Blind	(Butterscotch)
Brilliante	Diamond (Red)
CFT 2.1	Diamond Lead
CFT 2.2	Duplex B2B
CGB - B	- Geo Cassette
CGB - F	FI
CGB - F	Elegance
Clarity	GB (Brown)



Tenby 4 Painswick - Quad Grey







GB (White)

Jewel Potomac

Prairie

Quad (Black) Quad (Blue) Quad (Grey) Quad (Red) Reflections Royale Simplicity Square Lead

Star Black

Tenby 2 Rich Aubergine - Reflections Duck Egg Blue - Caledonian Rose

White

Beeston

A great choice for a front or back door, the most popular choice as a stable door



Beeston 1 - White - Reflections

Glass Options (see pages 42-45)

NEW GLASS		CTB 12.3		GB (White)	V			
Caledonian Rose		CTB 12.3BG		Jewel				
Handed		CTB 17.1		Potomac				
Dorchester		CTB 17.2		Prairie	Prairie			
Etched Squares		CTB 18.1		Quad (Black)				
Linear		CTB 19.1		Quad (Blue)				
London Etch		CTB 19.2		Quad (Grey)				
Border		CTL 3.1		Quad (Red)				
Matrix		CTL 6.1		Reflections				
Modena		CTL 31.1B		Royale				
Park Lane Bespoke Zinc Art Star		CTL 31.2B		Simplicity				
		Diamond		Square Lead				
		(Black & White)		Star Black				
		Diamond (Black)		Star Clear				
Abstract		Diamond		Trio Square (Red)				
Blind		(Butterscotch)		Trio Square				
Brilliante	~	Diamond (Red)	V	(Black)				
CFT 2.1		Diamond Lead		Trio Square (Blue)				
CFT 2.2		Duplex B2B		Trio Square				
CGB - B		- Geo Cassette		(Butterscotch)				
CGB - F		Elegance		Trio Square (Green)				
Clarity		GB (Brown)		Trio Square (Grey)				
CSB 5.1FT		GB (Oak)		Trio Square				
CTB 12.1		GB (Rosewood)	~	(Sea Green)				



Beeston GB Duck Egg Blue - Satin



Beeston 1 Rosewood - Integrated Blind



Beeston 1 Black - Elegance

Red	Green	Blue	Black	White	Duck Egg Blue	Walnut	Irish Oak	Rich Aubergine	Chartwell Green
French Grey	Foiled White	Anthracite Grey	Golden Oak	Schwarzbraun	Rosewood	Cream	Peacock Blue	Golden Sand	Painswick

Traditional Flint

A great option for cottages, farmhouses, side doors and stable doors



Flint Solid - Duck Egg Blue

Glass Options

(see pages 42-45)

think think think think think to think the

. 3	Κ.	Χ.	Χ.	Χ.	Χ.	9
Abstract						
Black Star						V
Brilliante						
Bullseye						~
Clarity						
Clear Star						
CTB 17.1						
CTB 18.1						
CTB 19.1						
CTF 2.1						
CTL 31.1B						
Diamond Glass						
Elegance						
Jewel						
London Etch Border						
Modena						
Park Lane Bespoke						
Potomac						
Prairie						
Quad Glass						
Reflections						
Simplicity						
Trio Square Group 1						
Trio Square Group 2						



Flint 1 Anthracite Grey - Bullseye

Diamond Glass available in
Red / Black / Butterscotch / Black & White

Quad Glass available in Red / Black / Blue / Grey

Trio Square Glass Group 1 available in Butterscotch / Green / Sea Green

Trio Square Glass Group 1 available in Red / Black / Blue / Grey

Red	Green	Blue	Black	White	Duck Egg Blue	Walnut	Irish Oak	Rich Aubergine	Chartwell Green
French Grey	Foiled White	Anthracite Grey	Golden Oak	Schwarzbraun	Rosewood	Cream	Peacock Blue	Golden Sand	Painswick



Flint 2 Golden Sand - CTB18.1



Flint 3 Chartwell Green - Trio Square Green



Flint 4 Golden Oak - Park Lane



Flint 5 Painswick - Modena



Flint Square Peacock Blue - Bullseye



Flint Beeston- Without grooves Red - Brilliante

Stafford



Stafford 1 - Schwarzbraun - Park Lane

Glass Options

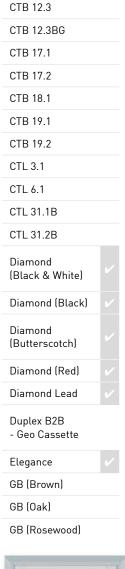
NEW GLASS

Caledonian Rose		СТЕ
Handed		СТВ
Dorchester		СТВ
Etched Squares		СТВ
Linear		СТВ
London Etch		СТВ
Border		CTL
Matrix		CTL
Modena		CTL
Park Lane		CTL
Bespoke		Diar
Zinc Art Star		(Bla
		Diar
Abstract		Diar
Blind		(But
Brilliante		Diar
CFT 2.1		Diar
CFT 2.2		Dup
CGB - B		- Ge
CGB - F		Eleg
Clarity	~	GB
CSB 5.1FT		GB



CTB 12.1

Stafford 2 French Grey - Royale





Foiled White - Elegance



0444.0 (2140)	
Trio Square (Butterscotch)	
Trio Square (Green)	
Trio Square (Grey)	

Trio Square (Sea Green)



Stafford 1 Rich Aubergine - Clarity

Red	Green	Blue	Black	White	Duck Egg Blue	Walnut	Irish Oak	Rich Aubergine	Chartwell Green
French Grey	Foiled White	Anthracite Grey	Golden Oak	Schwarzbraun	Rosewood	Cream	Peacock Blue	Golden Sand	Painswick

Windsor

A great option for modern and traditional properties alike

Thornbury

Add an elegant yet subtle finish to any entrance



Windsor - Golden Sand

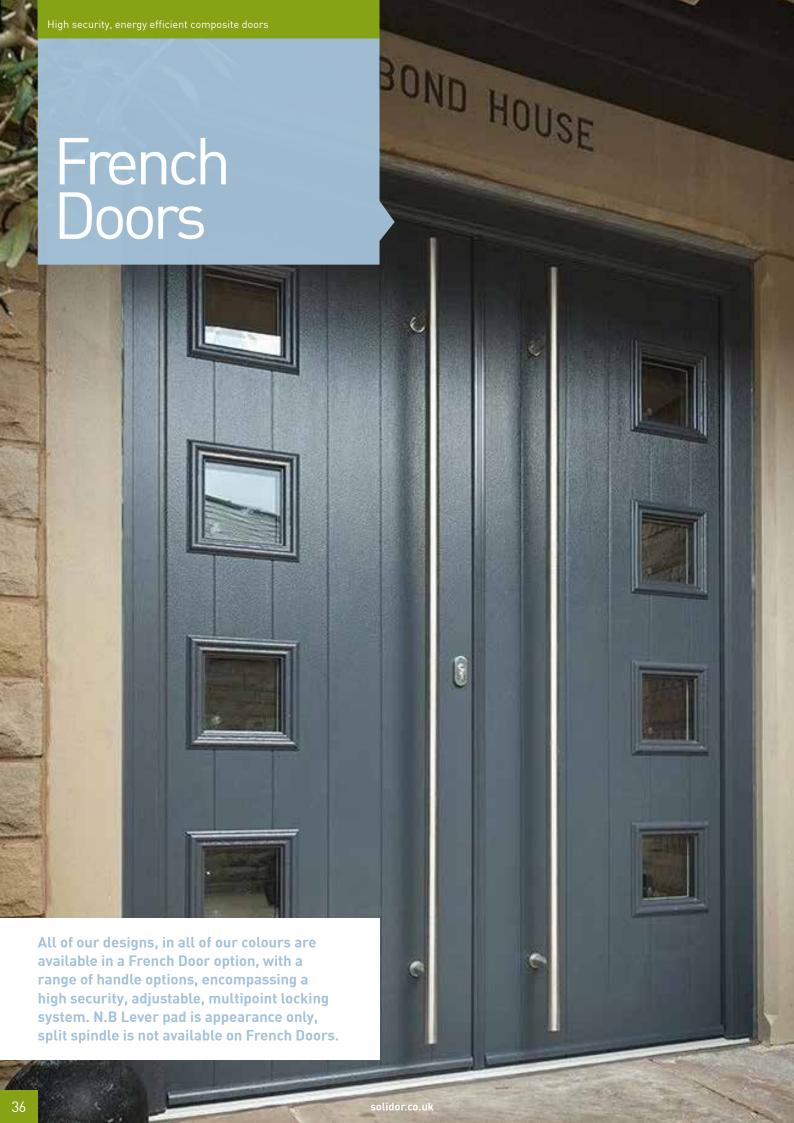



Windsor Glazed - French Grey



Thornbury - Schwarzbraun

Red	Green	Blue	Black	White	Duck Egg Blue	Walnut	Irish Oak	Rich Aubergine	Chartwell Green
French Grey	Foiled White	Anthracite Grey	Golden Oak	Schwarzbraun	Rosewood	Cream	Peacock Blue	Golden Sand	Painswick









Available as inward or outward opening doors. Because our French door range is so vast, please contact us for the minimum and maximum sizes before you order your set.

NOTE: Available with UPVC and aluminium threshold on inward opening sets, and UPVC only on outward opening sets.





Flush, integrated two way lever, which throws the shootbolts and removes the need for a lever handle and cylinder to give the option to use our Italia Collection handles on both leaves, alternatively, go for lever operated!

Standard option is both doors to be lever handle operated.











Half Moulded



Half Flat Grain



Quarter Moulded





Milano



Brescia Thornbury



Ludlow



Harlech



Nottingham

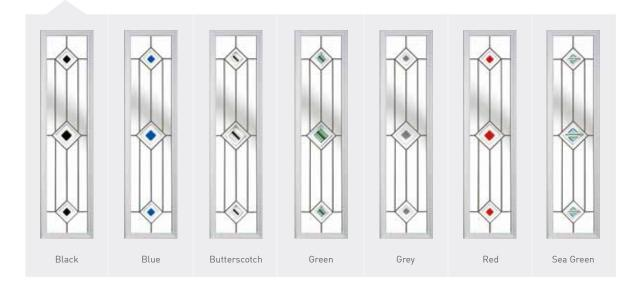
Glass

A fine selection of stylish glass to help you personalise your choice of door.

Whether modern or traditional you will find a glass design to really make your door stand out.

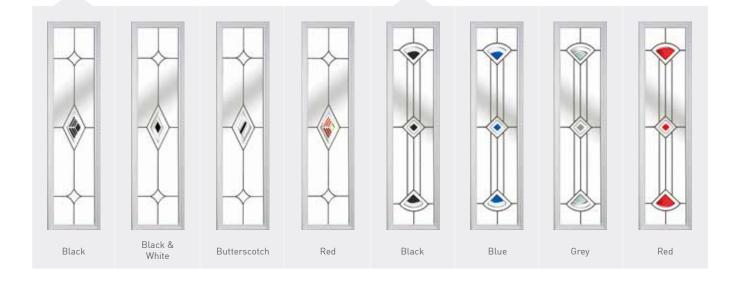
Our full range of glass comes with Low E. Warmedge spacer and is Argon filled as standard

Trio Square



Diamond

Quad



New Glass Designs




 ${\bf Caledonian\ Rose-double\ glazed-Clear\ backing\ glass\ as\ standard}$

Blind






Decorative



CTB & Star



CFT, CGB, CSB, CTB, CTL





Glass designs key

CTL - Traditional Leaded designs

CTB - Glass bevel designs

CSB - Sandblast designs

Liquid Lead and Glass / tiles - Diamond, Quad, Square, CRL, Jewel.

Liquid lead, sandblast and stainless / glass tiles - With all of the above, a Pilkington backing glass should be selected.

Potomac, Waikato, Royale, Clarity, Elegance, Prairie, Simplicity, Brilliante, Abstract, Infinity, Reflections - Are all triple glazed and have no optional backing glass.

*Triple glazed glass

Accessories and Locks

A selection of beautiful accessories and high security locks to perfectly complement your choice of door. Whether contemporary or traditional you will find an accessory to really make your door stand out.



Locks



Heritage Slam Shut Lock

The Aesthetics of a traditional rim latch, but incorporating the latest high security multipoint lock, which activates the door automatically once the door is shut. Cylinder approximately 730 mm from the top of the door.



Key Operated Multi

Customers who do not want a handle, can upgrade to our Key operated Multi point lock. Cylinder approx 1060mm from the top of the door.



Key Operated Slam Shut Auto lock

The key operated Slam Shut lock is an automatic multi-point locking system has a magnetic trigger in the frame. It features two self-locking hooks to provide additional security and two sealing elements ensure correct closure. Cylinder approximately 1060mm from the door.



The Largest Deadbolt in the UK!

On lever handle doors, we fit our Avantis Secured by Design lock, which has the industries largest 25.4mm deadbolt for added security. It also has built in compression and dampeners to give the smoothest operation on the market.

Door knockers





Premium 7" Doctor



Urn




Pony Tail



Stainless Steel



Lion



Viewer





Black

Letterplates



Butt hinge



Hinges

Our new slimline, Pas 23-24 tested, face fixed flag hinge is sleek and modern.



Handles


A large range of premium quality handles to complement our doors.

Available with a choice of a standard lever or one of the three exclusive options across the whole range of finishes.









Trojan Letterplates

Stainless steel specifically for coastal properties





Trojan Urn

Stainless steel specifically for coastal properties



Trojan Handles

Stainless steel specifically for coastal properties







Extra Security

Security Door Guard



Stable Door Latch



Suited where possible



The Yale Keyless
Connected smart lock
gives you the freedom
to secure your home
without needing a Key.
It is easy to use, and
allows you to have
complete control on
how you unlock your
door. NB: module to
active smart lock
not included.



Chrome



Gold

Ironmongery

We have a range of stunning traditional knockers and handles that add a real touch of class.

Pewter

Traditional Avon Slimline



Traditional Monkey Tail



Traditional Cottage




Traditional Pull Knob





Black

Peardrop Knocker Not available on Tenby 4 / Conway 3 / Ludlow Harlech / Nottingham 2



Traditional Ring

Not available on Tenby 4 / Conway 3 / Ludlow Harlech / Nottingham 2





Pewter

Black

Traditional Letterplate

Letterplate for illustrative purposes only





Rim Pull

Available with the heritage lock









Black

Finishing Options

OUTER FRAME OPTIONS

Which frame would you like? Choose from Kömmerling Chamfered C70 or Sculptured 070 outer frame.





EDGE BANDING COLOURS

White as standard, brown on Rosewood and Schwarzbraun when coloured both sides, caramel on Golden Oak and Irish Oak when coloured both sides. For all other dual colour combinations, white edge band is used unless specified.





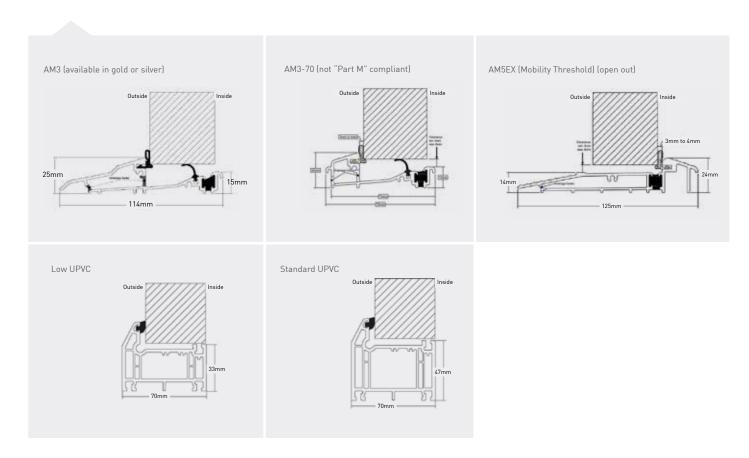






Thresholds

To allow for every circumstance we offer the largest range of door thresholds. All of our Stormguard aluminium thresholds are Part 'M' compliant within the latest Building Regulations for easy access.



Authentic deep nose cill for your **Solidor**


Available in 30mm or 50mm


Old imperial bricks varied in height, metric bricks are 65mm. Old timber cills were deep and often aligned with a course of bricks.

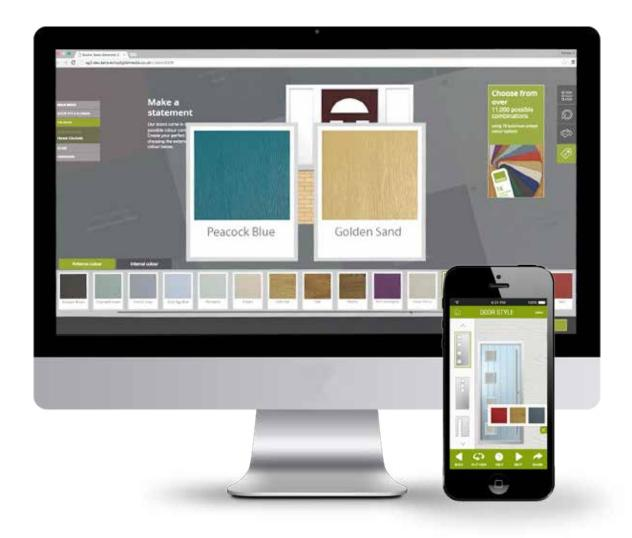
At 55mm The Radlington is a modern interpretation of a traditional cill, so if you are replacing your timber cill the end result will look beautifully authentic.

Upgrade your Solidor with a Radlington cill today, available in 8 stunning Solidor colour colours to match your frame.









KJM Windows, Doors & Conservatories

9 Mylen Business Centre, Andover, Hampshire, SP10 3HR

www.kjmgroup.co.uk/products/doors/composite/solidor







