# The Fantasia Collection

NI HAR HE



1

...the greener way to move air



### Why Fantasia?

#### Warranty

As a sign of our confidence in our fans we back every Fantasia motor with a 5 year, 10 year or 15 year motor warranty, depending on range. If you have any problems within the warranty period then we'll repair or replace it free of charge. Remote controls carry a 2 year warranty.

#### Quiet, efficient, low maintenance

Fantasia fans combine larger motors with a steeper blade pitch to maximise the circulation of air whilst ensuring whisper quiet, economical and wellbalanced operation.

#### Low Energy

In the Elite range you will find our latest technology, including low energy models. Many of our ceiling fans can now take our new LED bulbs, further reducing energy costs. Choose one of our low energy fans with an LED light and you could make a combined saving of 80% on a traditional ceiling fan with light.

#### Control Options

A number of fan models are operated by remote control as standard but those with pull cords can still be fitted with a remote controller as an added option. Some remote controls operate the fan reverse function from the handset. We also supply single wall controls to operate fan speeds and double wall controls to operate both the speeds and the fan light.

#### Lighting Options

Many fan models come complete with lights but almost all are light adaptable giving a wide variety of options to suit individual tastes. Our light adaptable fans are pictured with suggestions for additional light kits and don't forget that many of these can take our new energy efficient dimmable LED bulbs.

#### Reverse Function

All Fantasia fans have a built in reverse function so they can be operated in summer for a cooling effect and then reversed in winter to re-circulate warm air trapped at ceiling level, eliminating cold spots and draughts. On some fan models, this feature is operated via the remote control handset.

#### Versatile Installationn

Our range consists of drop mounted fans, dual mount fans and flush mount fans to suit varying ceiling heights, as well as a selection of longer drop rods. Conversion kits and specialist fixings for conservatories are also available. Whatever your installation requirements there will be a Fantasia fan to suit your needs.

#### Customer Service

At Fantasia we are confident that our customer service is second to none. Our friendly, helpful team are available to answer any questions you may have, from choosing the right fan, through to assembly and installation. Fantasia are past winners of the South East Parcelforce Worldwide Small Business Awards.



## Welcome to the Fantasia Collections 2014/15

Formed in 1985, Fantasia Ceiling Fans are credited as the pioneers of the UK ceiling fan market and have developed a reputation for exceptional quality, value for money and an after-sales service that is second to none.



The Fantasia range has been continuously developed over the past three decades and we still strive to remain at the forefront of product development, consistently introducing innovative new designs and utilising cutting-edge technology.

### **Energy Efficiency**

We have continued to add energy efficient features to the models in our range. Our new LED bulbs fit into a standard G9 fitting but they are 3.8w each compared to the 60w of a standard G9 bulb - a massive 94% energy saving. Our LED bulbs are fully dimmable via our remote controls and produce an impressive 330 lumens per bulb, with an average life of 30,000 hours. They also come with a 2 year warranty for complete peace of mind.

Whilst there is an initial cost in providing these, there are significant savings to be made over years of running a reliable and low energy product. We are confident that when you purchase one of our fans you will be delighted with it and if you have any queries you can put our customer service team to the test.

Our low energy DC motor ceiling fan range is wider than ever, with new models, additional finishes and new blade styles for 2014/15. Our DC motor fans take your household power supply and convert it to a low voltage supply for the windings, thereby consuming 60% less electricity than a traditional AC motor. In addition, a greater degree of speed control can be applied to DC motors and therefore our low energy models offer 6 speeds in forward and reverse, twice that of a normal fan.



Keep an eye out for these key features on each product page.





DC low remote control energy motor





For indoor energy lights or covered outdoor use



New products for this range

The Elite Range	04
Tau	06-07
Zeta	08-09
Delta	10-11
Delta RD	12
Blade	13
Omega	14
Omega CS	15
Viper Plus	16-17
Quadrant	18
Splash	19

The Fantasia Range	20
Viper	22-23
Sigma	24
Propeller	25
Orion	26
Pheonix	27
Spinnaker	28
Gemini	29
Medina	30
Palm	31
Trinity	32
Amalfi	33
Riviera	34
Classic	35
Vienna	36
Atom	37
Mayfair	38-41
Capri	42
Capri Combi	43
Vento Dragonfly	44
Vento Hurricane	45

The Eurofans Range	
Neptune	48
Genoa	49
Belaire	50
Bali, Santa Monica, Kroma	
& Scorpion	51
Rio, Atlanta & Rimini	52
Commercial	53

Controls 5	5
------------	---

Desk Fans	55
-----------	----

Additional information	56
Mounting options	56
Useful information	57
FAQs	58
Measuring	59

"I was more than impressed with the service I received and would highly recommend Fantasia Fans to anyone looking for a reliable ceiling fan."

William Drew, Mid Glamorgan



### The Elite Range

Next Generation Air Movement. Seamlessly combining exceptional styling with next generation technology, if you are looking for something that extra bit special then the Elite range is for you. Drawing on cutting edge technology such as low energy motors, LED lighting and patented designs, the Elite Range delivers elegant air movement without compromise.



#### Key Features

- DC motor uses 60% less energy than a standard ceiling fan
- IOw LED light with 80w equivalent
   output
- Install with 2,3 or 4 blades to suit.
  4 blades included in the box
- Full remote control operation
- 6 speeds in forward & reverse

#### Technical

 Light
 I × 10w GX53

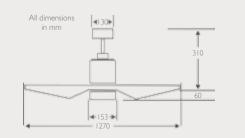
 Operation
 Enhanced remote control

 Net weight
 6.5kg

 Rod diameter
 27mm

 Rod length
 6"/150cm

 Mounting
 Drop mount





115779 **NEW** Matt Silver 50"/1270mm Blades Matt Silver











115076 Brushed Nickel 52"/1320mm Blades Walnut



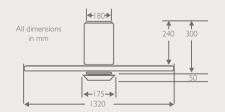
#### Key Features

- DC Motor uses 60% less electricity than a standard ceiling fan
- The enhanced remote control system offers 6 speeds in forward and 6 in reverse and light on/off/dim
- Curved blades for improved air movement
- Blades are made from eco-friendly sustainable Paulownia Wood
- Install with or without light

#### Technical

Light Operation Net Weight Mounting

I x 60w G9 on Enhanced Remote Control ight I0kg g Flush Mount





Your response may seem like a small thing to you but this is the sort of "can you believe it" type of service that gets talked about and generates masses of goodwill – I wouldn't consider any other brand." Mike Parkin, Oxfordshire



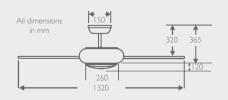


#### Key Features

- DC Motor uses 60% less electricity than a standard ceiling fan
- Exclusive Pulse technology provides varying speeds to create a natural breeze effect on hot summer days
- Complete with enhanced remote control which operates reverse function and 6 forward and 6 reverse speeds

#### Technical

LightCan be addedOperationEnhanced Remote ControlNet Weight9kgRod Diameter22mmRod Length6"/150mmMountingDrop Mount



### Delta

114352 Brushed Nickel 52"/1320mm Blades Dark Oak Blade Reverse Maple 115380 NEW Brushed Nickel 52"/1320mm Light Aries 2 x50w G9 Blades White

115182 Brushed Nickel 52"/1320mm Light Aries 2 x50w G9 Blades Maple Blade Reverse Dark Oak





#### **Optional Extras**

This range of ceiling fan can be upgraded to include LED light bulbs. LED bulbs will reduce the light power consumption from 120w to less than 10w.

Please see the price list or website for product codes for LED versions of this range.



You may have a lower ceiling and require the ceiling fan to be fitted flush rather than with a rod. This can be achieved with a Flush Mount Kit

333432 Flush Mount Kit White 333463 Flush Mount Kit Brushed Nickel





116233 NEW

Blade Maple

Brushed Nickel 52"/1320mm



116257 NEW

Blades Dark Oak

Brushed Nickel 52"/1320mm

Light Aries 2 × 50w G9



116264 NEW

Blades Maple

Brushed Nickel 52"/1320mm

Light Sorrento 3 x 50w GUI0





Visit our website fantasiaceilingfans.com for more lighting options.





#### **Optional Extras**

This range of ceiling fan can be upgraded to include LED light bulbs. LED bulbs will reduce the light power consumption from 120w to less than 10w.

Please see the price list or website for product codes for LED versions of this range.



You may have a lower ceiling and require the ceiling fan to be fitted flush rather than with a rod. This can be achieved with a Flush Mount Kit

333432 Flush Mount Kit White 333463 Flush Mount Kit Brushed Nickel

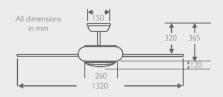


#### Key Features

- DC Motor uses 60% less electricity than a standard ceiling fan
- Exclusive Pulse technology provides varying speeds to create a natural breeze effect on hot summer days
- Complete with enhanced remote control which operates reverse function and 6 forward and 6 reverse speeds

#### Technical

LightCan be addedOperationEnhanced Remote ControlNet Weight9kgRod Diameter22mmRod Length6"/150mmMountingDrop Mount





115014 White 42"/1070mm 115007 Brushed Aluminium 42"/1070mm



#### Key Features

- Patented single blade design
- Design Resource Awards International winner
- Excellent air flow at low operating speeds
- Dual mount (can be fitted flush to the ceiling or on a drop rod & conversion kit. Available separately).

#### Technical

OperationRemote ControlNet Weight8kgRod Diameter27mmRod Length6"/150mmMountingDrop Mount



Note:Total turning span on fan is 1372mm



114345 Brushed Nickel 44"/1120mm Blades Dark Oak, Blade Reverse Maple



Visit our website fantasiaceilingfans.com for lighting options.

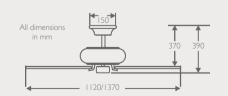


#### Key Features


- DC Motor uses 60% less electricity than a standard ceiling fan
- Exclusive Pulse technology provides varying speeds to create a natural breeze effect on hot summer days
- Complete with enhanced remote control which operates reverse function and 6 forward and 6 reverse speeds
- Aries or Sorrento light kit can be added

#### Technical

LightCan be addedOperationEnhanced Remote ControlNet Weight9kgRod Diameter22mmRod Length6"/150mmMountingDrop Mount







#### **Optional Extras**

This range of ceiling fan can be upgraded to include LED light bulbs. LED bulbs will reduce the light power consumption from 120w to less than 10w.

Please see the price list or website for product codes for LED versions of this range.



You may have a lower ceiling and require the ceiling fan to be fitted flush rather than with a rod. This can be achieved with a Flush Mount Kit

333432 Flush Mount Kit White 333463 Flush Mount Kit Brushed Nickel

Shorter blades (44" span) are also available for this fan.







114727







114628 Stainless Steel 54"/1370mm 114727 Stainless Steel 44"/1120mm Blades Maple

Stainless Steel 54"/1370mm 114758 Stainless Steel 44"/1120mm Blades Dark Oak

114659 NEW





#### Key Features

- Viper Plus with reverse function with remote control to operate the 3 speeds, reverse function and light dimming
- The ultimate blend of stunning design and exceptional air movement
- Use in summer for cooling and in winter to re-circulate warm air
- Integral halogen light
- Can be flush mounted with the use of an additional kit

#### Technical

 Light
 2 × 60w G9 Halogen

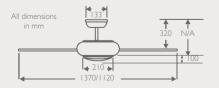
 Operation
 Remote Control

 Net Weight
 12kg

 Rod Diameter
 27mm

 Rod Length
 6"/150mm

 Mounting
 Drop Mount



## Viper Plus

114604 White 54"/1370mm 114703 White 44"/1120mm Blades Gloss White



Antique Brass 54"/1370mm

114741 Antique Brass 44"/1120mm Blades Dark Oak



#### **Optional Extras**

This range of ceiling fan can be be upgraded to include LED light bulbs. LED bulbs will reduce the light power consumption from 120w to less than 10w.

Please see the price list or website for product codes for LED versions of this range.



You may have a lower ceiling and require the ceiling fan to be fitted flush rather than with a rod. This can be achieved with a Flush Mount Kit


333432 Flush Mount Kit White333456 Flush Mount Kit Stainless Steel333449 Flush Mount Kit Antique Brass







115151 Brushed Aluminium 42"/1070mm Blades Matt Silver

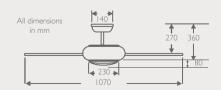


#### Key Features

- Die cast aluminium body
- Patented angular design
- Low energy dimmable light
- Use in summer for cooling and in winter to re-circulate warm air
- Complete with remote control to operate the 3 speeds and light on/off/dim
- Motor Magnets ensure motor housing squares up at rest

#### Technical

Light40w 2c Dual Ring FluorescentOperationRemote ControlNet Weight9kgRod Diameter25mm (square)Rod Length6"/150mmMountingDrop Mount





114512 Matt Silver 36"/914mm Blades Matt Silver

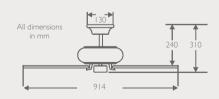


#### Key Features

- Low energy, long life LED lights
- Funky eye-catching silhouette
- Durable ABS blades and fan body
- Use in summer for cooling and in winter to re-circulate warm air
- Complete with remote control to operate the 3 speeds and light on/off

#### Technical

Light	7 x Iw LED
Operation	Remote Contro
Net Weight	l0kg
Rod Diameter	27mm
Rod Length	6"/150mm
Mounting	Drop Mount



"This sort of service is unfortunately becoming rare but I have always used your product and this just confirms my loyalty was indeed the correct decision, even though sometimes a less expensive option is tempting."

Steve Bradley, Waltham Abbey



### The Fantasia Range

Fantasia Ceiling Fans are credited as the pioneers of the UK ceiling fan market with a reputation for exceptional quality, service and value for money. Our extensive Fantasia range consists of both new models and well-established designs that we know our customers love. With such a variety of options you are sure to find something suitable, whatever your requirements.





114147 NEW Stainless Steel 54"/1370mm 114154 Stainless Steel 44"/1120mm Blades Dark Oak 110941 Stainless Steel 54"/1370mm 111054 Stainless Steel 44"/1120mm Blades Maple

Fantasia fan motors are of silicon steel construction with double sealed bearings



NEW 114147



#### Key Features

- The ultimate blend of stunning design and exceptional air movement
- Complete with remote control to
   operate the 3 speeds and light on/off/dim
- Use in summer for cooling and in winter to re-circulate warm air
- Integral halogen light
- Available in two sizes

#### Technical

 Light
 2 × 60w G9 Halogen

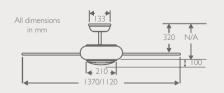
 Operation
 Remote Control

 Net Weight
 12kg

 Rod Diameter
 27mm

 Rod Length
 6"/150mm

 Mounting
 Drop Mount





110927 111856 White 54"/1370mm **Pewter** 54"/1370mm 111030 111863 White 44"/1120mm **Pewter** 44"/1120mm Blades Gloss Black Blades Gloss White 110927 "First class service from a first class company." Janet Elliott, Birmingham 111856

#### Optional Extras

This range of ceiling fan can be upgraded to include LED light bulbs. LED bulbs will reduce the light power consumption from 120w to less than 10w.

Please see the price list or website for product codes for LED versions of this range.



You may have a lower ceiling and require the ceiling fan to be fitted flush rather than with a rod. This can be achieved with a Flush Mount Kit

333432 Flush Mount Kit White333456 Flush Mount Kit Stainless Steel333449 Flush Mount Kit Antique Brass







114307 Stainless Steel 42"/1070mm Blades Dark Oak Blades Reverse Maple 114253 Gloss White 42"/1070mm Blades Gloss White

The blades are Dark Oak one side and Maple on the reverse

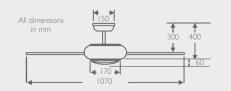


Key Features

- Sleek design to complement modern interiors
- Complete with remote control to operate the 3 speeds and light dimming
- Use in summer for cooling and in winter to re-circulate warm air
- Integral halogen light

#### Technical

Light2 × 50w G9OperationRemote ControlNet Weight6.5kgRod Diameter27mmRod Length6"/150mmMountingDrop Mount







### Propeller

114581 NEW White 54"/1370mm 114598 White 44"/1120

Blades White

114543 Brushed Nickel 54"/1370mm 114550 Brushed Nickel 44"/1120mm Blades Dark Oak

**NEW** 114581

114567 Brushed Nickel 54/1370mm 114574 Brushed Nickel 44/1120mm Blades Maple

> **Like this fan?** You may also like the Vento Dragonfly on page 44



#### Key Features

- Unique, elegant 2-blade design
- Complete with remote control to operate the 3 speeds and light dimming
  Use in summer for cooling and in winter
- to re-circulate warm air
- Integral halogen light
- This fan is available in 2 sizes

#### Technical

 Light
 I × 60w G9 Halogen

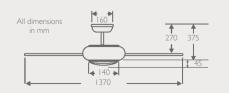
 Operation
 Remote Control

 Net Weight
 9kg

 Rod Diameter
 27mm

 Rod Length
 6"/150mm

 Mounting
 Drop Mount







115298 Brushed Aluminium 44"/1120mm Blades Matt Silver 115311 Brushed Aluminium with light 44"/1120mm Blades Matt Silver



#### Key Features

- Solid Brushed Aluminium fan body
- Use in summer for cooling and in winter to re-circulate warm air
- Available with or without integral halogen light
- Complete with remote control

#### Technical

 Light
 I × 100w J-Type 78mm Halogen

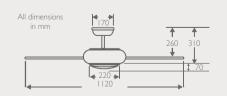
 Operation
 Remote Control

 Net Weight
 9kg

 Rod Diameter
 27mm

 Rod Length
 6"/15cm

 Mounting
 Drop Mount







111764 Stainless Steel 42"/1070mm Blades Matt Maple 111771 Matt White 42"/1070mm Blades Matt White 114062 NEW Anitque Brass 42"/1070mm Blades Dark Oak





#### Key Features

- Delicate lattice around fan body and scrolled blade carrier design
- Complete with remote control to
   operate the 3 speeds and light dimming
- Use in summer for cooling and in winter to re-circulate warm air
- Integral halogen light

#### Technical

 Light
 2 × 50w G9

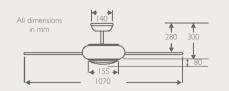
 Operation
 Remote Control

 Net Weight
 9kg

 Rod Diameter
 27mm

 Rod Length
 6"/150mm

 Mounting
 Drop Mount



### Spinnaker



## 114772 NEW Stainless Steel 52"/1320mm 114765 Stainless Steel 40"/1020mm

Blades Stone

114802 Stainless Steel 52"/1320mm 114819 Stainless Steel 40"/1020mm Light Sparta 3 × 60w G9 Blades White

NEW 114772



Blade options (clockwise from top) White, Blue, Stone (Khaki), Racing Green, Red

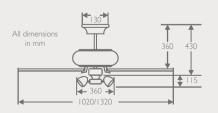


#### Key Features

- Canvas blade technology
- Washable blades available in a variety of striking colours
- Light kits can be added
- Use in summer for cooling and in winter to re-circulate warm air
- Pull cord operates the 3 speeds of the fan
- Can be upgraded to remote control operation

#### Technical

Light	$3 \times 60 \text{w} \text{ G9}$ (where fitted)
Operation	Pull Cord
Net Weight	8kg
Rod Diameter	22mm
Rod Length	6"/150mm
Mounting	Drop Mount





### Gemini

111849 Pewter with light 42"/1070mm **Light** Venice 3 × 50w GU10

111931 Pewter without light 42"/1070mm Blades Gloss Black



#### **Optional Extras**

This range of ceiling fan can be upgraded to include LED light bulbs. LED bulbs will reduce the light power consumption from 180w to less than 15w. Please see the price list or website for product codes for LED versions of this range.



You may have a higher ceiling and require the ceiling fan to be fitted on a drop rod rather than flush. A Drop Rod and conversion kit will be require to achieve this. Please see our price list or website for product codes

As standard this fan is controlled by manual pull cords. Why not add a remote control for cordless operation of the 3 speeds of the ceiling fan and the light on/off/dim functions?

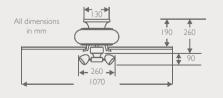


#### Key Features

- Eye-catching decorative caging around fan body
- Complete with Venice light kit
- Independent pull cords operate the 3 • speeds of the fan and the light
- Use in summer for cooling and in winter • to re-circulate warm air
- Also available without a light •

- TEN 1		
AC	h 11 1 C/	5 I.
ICU	hnica	11

Light	3 x 50w GUI0 Halogen
Operation	Pull Cords
Net Weight	6.5kg
Rod Diameter	22mm – ordered separately
	Conversion Kit also required
Mounting	Flush Mount as standard









115342 White 52"/1320mm Blades White Acrylic 115359 White 52"/I320mm Light Patio 2 × 60w ES Blades White Acrylic



#### Key Features

- For indoor or covered outdoor use
- IP54 rated
- Double plated for rust resistance in coastal areas
- Acrylic blades will not absorb moisture
- Use in summer for cooling and in winter to re-circulate warm air

#### Technical

 Light
 2 x 60w ES (where fitted)

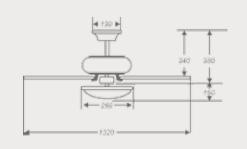
 Operation
 Pull Cord

 Net Weight
 8kg

 Rod Diameter
 22mm

 Rod Length
 6"/15cm

 Mounting
 Dual Mount





### Palm & Wicker

111696

Palm 114871 Chocolate Brown 52"/1320mm **Light** Patio 2 × 60w ES 111665 Chocolate Brown 52"/I320mm Blade Natural Brown Acrylic

111696 Chocolate Brown 48"/1220mm Blade Natural Wicker Acrylic

114871

Wicker

"I will definitely Paul Smith, Reading



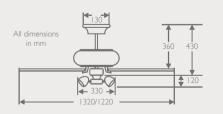
recommend your fans in the future. It's so nice to know that I have proper backing from good people when I'm installing a product."

#### Key Features

- For indoor or covered outdoor use •
- IP54 rated •
- Colonial style blades
- Independent pull cords operate the . 3 speeds of the fan and the light
- Can be upgraded to remote control operation
- Use in summer for cooling and in winter to re-circulate warm air

#### Technical

Light	2 x 60w ES (where fitted)
Operation	Pull Cords
Net Weight	8.6kg
Rod Diameter	22mm
Rod Length	6"/150mm
Mounting	Drop Mount



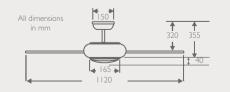


#### Key Features

- Stylish 3-blade design
- Complete with remote control to operate the 3 speeds and light on/off/dim
- Use in summer for cooling and in winter to re-circulate warm air
- Integral halogen light

#### Technical

LightI × 75w J-Type 78mmOperationRemote ControlNet Weight9kgRod Diameter22mmRod Length6"/15cmMountingDrop Mount





### Amalfi

111726

111733 Stainless Steel 36"/914mm Light 3 × 60w G9 Blades Washed Oak

111733

111726 Gloss White 36"/914mm Light 3 × 60w G9 Blades Matt White

> **Like this fan?** You may also like the Capri on page 43

## Optional Extras

As standard this fan is controlled by manual pull cords. Why not add a remote control for cordless operation of the 3 speeds of the ceiling fan and the light on/off/dim functions?



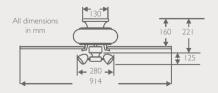
You may have a higher ceiling and require the ceiling fan to be fitted on a drop rod rather than flush. A Drop Rod and conversion kit will be require to achieve this. Please see our price list or website for product codes.

#### Key Features

- Flush mounted making it suitable for low ceilings
- Independent pull cords operate the 3 speeds of the fan and the light
- Can be upgraded to remote control operation
- Use in summer for cooling and in winter to re-circulate warm air

#### Technical

Light 3 × 60w G9 Operation Pull Cords Net Weight 6kg Rod Diameter 22mm – ordered separately and Conversion Kit also required Mounting Flush Mount







110729 White 52"/1320mm Blades Gloss White 110835 Stainless Steel 52"/1320mm Blades Washed Oak Blades Reverse Silver

110729

Need a longer pull cord for your fan? We can supply longer chain





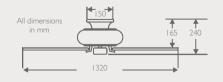
Riviera comes complete with a 6"/150mm rod should you wish to drop , mount the fan

#### Key Features

- A large dual mount fan ideal for larger rooms with lower ceilings
- Pull cord operation •
- Blades interchangeable within the range •
- Can be upgraded to remote control •
- Light kit can be added

#### Technical

Light Can be added Pull Cords Operation Net Weight 7.5kg Rod Diameter 22mm Rod Length 6"/150mm Mounting Dual Mount



Note: Overall drop will increase by 120mm when rod mounted



### Classic

110019 Polished Brass 52"/1320mm Blades Matt Mahogany/ Matt Oak & Cane 110033 Gloss White 52"/1320mm Blades Matt White & Cane/ Matt White 110224 Antique Brass 52"/1320mm Blades Matt Oak and Cane/ Matt Mahogany 110460 Gloss Black 52"/I320mm Blades Matt Black/ Matt Mahogany



#### Key Features

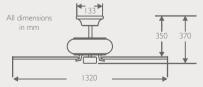
- Perfect for traditionally-styled interiors
- Dual mount fixing means fan can be fitted with or without drop rod
- Use in summer for cooling and in winter to re-circulate warm air
- Pull cord operates the 3 speeds of the fan
- Can be upgraded to remote control operation

#### Light

Technical

OperationPull CordNet Weight7.4kgRod Diameter27mmRod Length6"/150mmMountingDual Mount

Can be added



NOTE: Overall drop will decrease by 120mm when flush mounted





114505 Stainless Steel with light 42"/1070mm Blades Washed Oak Blades Reverse Matt Silver 114499 Polished Brass with light 42"/1070mm Blades Matt Mahogany Blades Reverse Matt Oak & Cane 114482 Gloss White with light 42"/1070mm Blades Matt White Blades Reverse Matt White & Cane

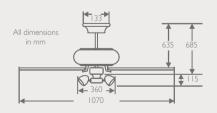


#### Key Features

- Quick Fit System for faster installation
- Ideal for conservatories as it is supplied with an 18"/45cm drop rod
- Use in summer for cooling and in winter to re-circulate warm air
- Independent pull cords operate the 3 speeds of the fan and the light
- Also available without a light

#### Technical

Light	3 x 60w BC
Operation	Pull Cords
Net Weight	6.4kg
Rod Diameter	27mm
Rod Length	18"/450mm
Mounting	Drop Mount





115202 White 42"/1070mm Blades White Acrylic

115212

115212 Brushed Nickel 42"/1070mm Blades Silver Acrylic

### 115202

1111

High Ceiling? Order a longer drop rod with your ceiling fan

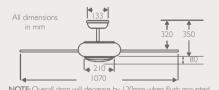
"You website, your product, your advice and your outstanding service are an example the rest of commerce could learn from and I speak as a staff trainer for our largest high street chain." Peter Nelson, via email

### Key Features

- Unique 3 bladed design •
- Curved Acrylic Blades .
- Integral Halogen Light •
- Dual Mount Can be flush or ٠ drop mounted

### Technical

Light I x 60w G9 Light Operation Remote Control Net Weight 8kg Rod Diameter 27mm Rod Length 6"/150mm Mounting Dual Mount



NOTE: Overall drop will decrease by 120mm when flush mounted

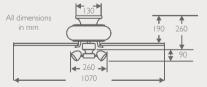


#### Key Features

- Modern styling to complement any interior
- Flush mounted making it suitable for low ceilings (can be converted to drop rod style if required)
- Use in summer for cooling and in winter to re-circulate warm air
- Independent pull cords operate the 3 speeds of the fan and the light

### Technical

Light	Can be added	
0		
Operation	Pull Cord	
Net Weight	5.4kg	
Rod Diameter	· 22mm – ordered separately	
	Conversion Kit also required	
Mounting	Flush Mount	





# Mayfair

111757 Chrome 42"/1070mm Light Sorrento 3 × 50w GU10 Blades Gloss Black



**NEW** 115496

Stainless Steel 42"/1070mm Light Amorie 3 x 60w G9 Blades Dark Oak

111757



110651 Fan also available without a light



115441 Fan also available without a light







111962 Antique Brass 42"/1070mm Light Florence 3 × 60w G9 Blades Gloss Oak and Cane/Gloss Mahogany 115502 NEW Polished Brass 42"/1070mm Light Florence 3 × 60w G9 Blades Dark Oak 110583 Polished Brass and White 42"/1070mm Blades White



#### Key Features

- Modern styling to complement any interior
- Flush mounted making it suitable for low ceilings (can be converted to drop rod style if required)
- Use in summer for cooling and in winter to re-circulate warm air
- Independent pull cords operate the 3 speeds of the fan and the light

### Technical

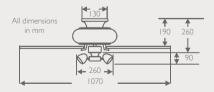
 
 Light
 3 x 60w G9 (where fitted)

 Operation
 Pull Cord

 Net Weight
 5.4kg

 Rod Diameter
 22mm – ordered separately Conversion Kit also required

 Mounting
 Flush Mount





# Mayfair



### **Optional Extras**

As standard this fan is controlled by manual pull cords. Why not add a remote control for cordless operation of the 3 speeds of the ceiling fan and the light on/off/dim functions?



You may have a higher ceiling and require the ceiling fan to be fitted on a drop rod rather than flush. A Drop Rod and conversion kit will be require to achieve this. Please see our price list or website for product codes.






110255 Stainless Steel 36"/914mm Blades Washed Oak Blade reverse Silver

110200 Gloss White 36"/914mm Blades Matt White

110521 Gloss White and Stainless Steel 36"/914mm Blades Matt White

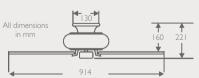


### Key Features

- Compact design works particularly well in smaller rooms
- Flush mounted making it suitable for low ceilings (can be converted to drop rod style if required)
- Light kits can be added
- Use in summer for cooling and in winter to re-circulate warm air
- Independent pull cords operate the 3 speeds of the fan

### Technical

Light Can be added Operation Pull Cord Net Weight 6kg Rod Diameter 22mm – ordered separately and Conversion Kit also required Mounting Flush Mount





110538

Gloss White and Stainless Steel 36"/914mm

# Capri Combi

110187 Stainless Steel 36"/914mm Light Venice 3 × 60w BC

110194

Gloss White 36"/914mm



### **Optional Extras**

As standard this fan is controlled by manual pull cords. Why not add a remote control for cordless operation of the 3 speeds of the ceiling fan and the light on/off/dim functions?



You may have a higher ceiling and require the ceiling fan to be fitted on a drop rod rather than flush. A Drop Rod and conversion kit will be require to achieve this. Please see our price list or website for product codes.







115410 **NEW** Chrome 54"/1370mm Blades White Acrylic

A new range of ceiling fans from Fantasia. Unique in design and high in quality!



### Key Features

- Large motors provide exceptional air movement
- Full remote control operation
- Unique Formed Acrylic Blades

### Technical

 Light
 I × 60w El4

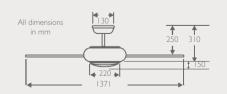
 Operation
 Remote Control

 Net weight
 I3kg

 Rod diameter
 22mm

 Rod Length
 6"/I50mm

 Mounting
 Drop Mount







115366 NEW Chrome 54"/1370mm Blades White Acrylic

115373NEWBlack Chrome54"/1370mmBladesBlack Acrylic

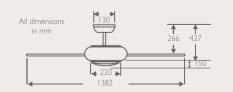


#### Key Features

- Large motors provide exceptional air movement
- Full remote control operation
- Unique Formed Acrylic Blades

### Technical

OperationRemote ControlNet weight13kgRod diameter22mmRod Length6"/150mmMountingDrop Mount



"May I offer my sincere thanks and congratulate you on the most efficient speed at which my request was completed. I am astounded that in this day and age a company still has such wonderful customer service."

Eddie Woods, Peterborough



# The Eurofans Range

Our new Eurofans range brings style and value to your home. In a selection of modern & traditional styles, Eurofans provide reliable ventilation and lighting backed by a 5 year warranty. 120





114086 White 52"/1320mm 114093 White 44"/1120mm Blades White

#### 114123

Stainless Steel 52"/I320mm 114116

White 44"/1120mm Blades Matt Silver





### Key Features

- Ideal for larger rooms
- Dual Mount this fan can be mounted flush or drop rod style
- Integral Halogen Light
- Complete with Remote Control

### Technical

 Light
 2 × 50w G9

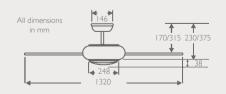
 Operation
 Remote Control

 Net Weight
 9kg

 Rod Diameter
 27mm

 Rod Length
 6"/150mm

 Mounting
 Dual Mount





### Genoa

114451 Stainless Steel 42"/1070mm Blades Matt Beech, Blades Reverse Matt Maple 114437 White 42"/1070mm Blades White

Did you know you can reverse your fan in Winter to re-circulate warm air trapped at ceiling level?

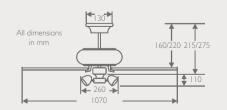


### Key Features

- Pull Cord Operation
- 3 x 60w Halogen Light
- 3 Speeds in forward and reverse
- Modern Styling
- Can be upgraded to Remote Control operation

### Technical


Light	$3 \times 60 \text{w} \text{G9}$
Operation	Pull Cords
Net Weight	6.5kg
Rod Diameter	22mm
Rod Length	6"/150mm
Mounting	Dual Mount



## Belaire



110545 White and Brass Combi 42"/1070mm Blades Matt White and Cane Blades Reverse Matt White 110330 Polished Brass Combi 42"/1070mm Blades Matt Oak And Cane Blades Reverse Mahogany 110095 White 42"/1070mm Blades Matt White and Cane Blades Reverse Matt White



### Key Features

- Dual mount fixing means fan can be fitted with or without drop rod
- 4"/12cm & 12"/30cm drop rods are included with the Belaire Fan
- Use in summer for cooling and in winter to re-circulate warm air
- Pull cord operates the 3 speeds of the fan

### Technical

 Light
 3 x 60w BC (where fitted)

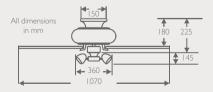
 Operation
 Pull Cords

 Net Weight
 7kg

 Rod Diameter
 27mm

 Rod Length
 4"/100mm

 Mounting
 Dual Mount



NOTE: Overall drop will increase by 70mm when rod mounted



### Bali, Santa Monica, Kroma & Scorpion

Bali 111658 Stainless Steel 42"/1070mm Light 3 × 50w GU10 Blades Maple

111658

Santa Monica 114413 Stainless Steel 42"/1070mm Light 3 × 60w BC Blades Maple Kroma 111986 Chrome 36"/914mm Blades Stainless Steel

114413

111603

Scorpion 111603 Stainless Steel 42"/1070mm Light 3 × 60w E14 Blades Maple




Refer to our website fantasiaceilingfans.com for the technical specification on these ceiling fans.

111986

### Rio, Atlanta & Rimini

Rio 110323 White 42"/1070mm 110248 White 36"/920mm Light 3 × 60w Blades White Rio 110378 White & Brass 42"/1070mm 110347 White & Brass 36"/920mm Light 3 × 60w Blades White/White & Cane Atlanta 111573 White 30"/762mm Light I × 60w Blades White Rimini 111092 White 42"/1070mm 111023 White 36"/920mm Light I × 40w Blades White/White & Cane



### Commercial Fans

111870 White 36"/920mm Blades White Drop rod 12" included 111887 White 48"/1220mm Blades White Drop rod 12" and 24" included

111894 White 56"/1420mm Blades White Drop rod 12" and 24" included



Control Options



forward only

331650 SIC-I Controls I x fan,


331667 RVO-I Controls I x fan, forward and reverse

331674 RVO-5 Controls up to 5 x fans, forward and reverse

Note: These controls are only compatible with our commercial fans.



Refer to our website fantasiaceilingfans.com for the technical specification on these ceiling fans.



### Controls

331742 Remote Control



Note: These controls do not switch the fan from forward to reverse. This must be done with the manual reverse switch on the fan itself. Only Fantasia wall controls can be used to control fan motors. A standard light dimmer used on a Fantasia fan motor will cause it to buzz.

White





334071 Lighting Dimmer334149 LED Lighting Dimmer

334002 Fan Speed Control

Polished Brass 334019 Fan Speed Control 334088 Lighting Dimmer 334156 LED Lighting Dimmer



Satin Stainless Steel 334026 Fan Speed Control 334095 Lighting Dimmer 334163 LED Lighting Dimmer



Black Nickel334033Fan Speed Control334101Lighting Dimmer334170LED Lighting Dimmer



### Technical Information

### Fan Speed Control

Fits into a 35mm deep single gang box. Controls 3 fan speeds only. Maximum power rating is 200 watts. Requires twin and earth cable between fan and control. Please note you will need 1 controller per fan.

### Lighting Dimmer

Fits into a 35mm deep single gang box. This standard tungsten/halogen lighting dimmer controls the light on/off/dim. Maximum power rating 400watts. Requires twin and earth cable between light and control

#### LED Lighting Dimmer

Fits into a 35mm deep single gang box. This LED lighting dimmer controls the light on/off/dim when only LED light bulbs are fitted. Maximum power rating 100watts. Requires twin and earth cable between light and control.

### Desk Fans

### A collection of high quality retro desk fans from Fantasia



NEW 119067 Bright Red



119029 Brushed Nickel



NEW 119081 Cream



119005 Gloss White



119012 Matt Black



NEW 119074 Pale Blue

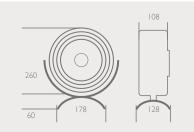
### Key Features

- 2 speeds
- 6 finishes to chose from
- I year warranty
- Adjustable head

Technical

Motor	25w 220-240v 50hz
Speeds	2
Net Weight	1.7kg
Head	Adjustable

Note: Gloss White, Matt Black & Brushed Nickel finishes are all additionally available fitted with a european plug.



## Mounting Options

### Converting a Flush Mount Fan to Drop Mount



#### Anatomy of a Conversion Kit



## Available from 12"/30cm to 72"/183cm in most finishes.



### Drop Rods

Drop Rods

A drop rod lowers the fan to the required height above the floor. Available in 5 lengths from 12" (300mm) to 72" (1830mm). Please check carefully the type of drop rod the fan requires. Check whether the ceiling fan ordered requires a 22mm diameter drop rod or a 27mm diameter drop rod. Drop rods can be cut to size. Some finishes of drop rod are only available up to 30" (760mm) in length.

441199 Big Strip Fastener



### Big Strip Fastener

This can be useful in some conservatory installations.

Ask your conservatory supplier whether a big strip fastener is suitable for your installation.

### Conversion Kit

This is required when changing a flush mounted fan (fig I) to a drop mount (fig 2). The conversion kit will allow a fan to be mounted on a slope up to 40 degrees. Different finishes available (refer to price list). Please note that when using a remote control the maximum angle reduces to 20 degrees.

### Useful Info

## For technical advice and customer service please call 01959 564440 or email: technical@fantasiaceilingfans.com

When choosing a ceiling fan it is important to remember that it is more relaxing and efficient to run a larger fan on a slower speed than a smaller fan on a high speed.

Fantasia Fans range in size from 36"/914mm to 56"/1420mm in diameter to suit any installation.We do not recommend the use of a 36" fan in a conservatory, as it would not be sufficient to affect the build up of heat that a conservatory creates. A conservatory installation may require a drop rod and conversion kit. A drop rod and conversion kit can be ordered separately for flush mounted fans.

The guide below suggests the fan size most appropriate for the installation.

Room Size (ft)	Fan Size
l2ft × l2ft (3.65m × 3.65m)	36"/42" (914mm/1070mm)
15ft × 12ft (4.57m × 3.65m)	42"/52" (1070mm/1320mm)
20ft × 14ft (6.10m × 4.27m)	52" (1320mm)
25ft × 12ft (7.62m × 3.65m)	2 × 42" (1070mm) or I × 52" (1320mm)

The size guide is based on rooms with ceilings of 8'2" (2.5m). For rooms with higher ceilings a drop rod should be used to drop the fan down to 8'2" (2.5m) above the floor. Should the room have abnormal heat conditions go to the next fan size up in relation to the information in the above size guide.

### Fan blades

Fantasia fan blades are available in many different finishes. They can be swapped within each range. Often there is a different finish on the reverse side of the blade. The blade can be attached either way up to compliment different interiors.

### Conversion kits

Flush mounted fans can be converted to drop mount by using a conversion kit and drop rod. Dual mount fans do not require conversion kits, and are supplied with a short drop rod. Longer rods are available. Please check rod diameter required when ordering.

### Wiring

Fantasia Fans run from standard lighting wiring (two core and earth). If you wish to install a double wall control then three core and earth wiring is required.

### Installation

We recommend installation is carried out in accordance with National Electrical Codes. The fixing point for the ceiling fan must be strong enough to hold 10 times the fan's stationary weight. Minimum recommended ceiling height for fan installation is 8'2"/2.5m. Ensure there is at least 8"/200mm between the fan blade and any obstruction. See our measuring up guide on P53.

### Remote control

This is a popular way of controlling our ceiling fans and lights. The remote control consists of a handset and receiver and can be installed in any of our fans. You can fit the remote control after the fan has been installed. The remote control cannot be used in conjunction with a wall control, however, an on/off wall switch is recommended.

### Technical

Fantasia fans can be operated in summer for a cooling effect and reversed in winter to re-circulate warm air trapped at ceiling level.

Fantasia fan motors are of silicon steel construction with double sealed bearings, ensuring long, quiet, reliable and maintenance-free operation. Fantasia motor housings are of metal or ABS construction. All metal surfaces are powder coated or plated and lacquered to give a permanent seal and prevent tarnishing.

All models operate on 220–240 volt 50–60htz electricity supply. The power ratings of our standard fan motors range from 60–75watts with 3 forward and 3 reverse speeds. Our Low Energy fan motors (found in the Elite range) use approximately 6 watts on low speed and 35 watts on high speed. Additionally these fans have 6 speeds in forward and 6 in reverse as well as a remote controlled reverse function.

Installing a Fantasia fan is similar to installing a light fitting but you must ensure that the fan blade tips are at least 8" (200mm) from any obstruction such as a sloping roof or beam. Blades should be mounted at least 7ft 6" (2.3m) from the floor.

Ceiling fans can be installed in any room, except bathrooms. In conservatories or rooms with higher ceilings a drop rod and conversion kit may be required (see page 48 for more information). Wall controls and remote controls are also available.

#### DC motors

We are energy conscious when looking for new product and for 2014 we have expanded our DC motor range, which uses 60% less power consumption than a standard fan. We have also included a low energy LED fan light and intend to expand this element of our range in the future.

Note: Wall controls cannot be used with low energy DC motors.

Fantasia Distribution Ltd have the right to change specification without notice. All images and text are copyright of Fantasia Distribution Ltd

# FAQ

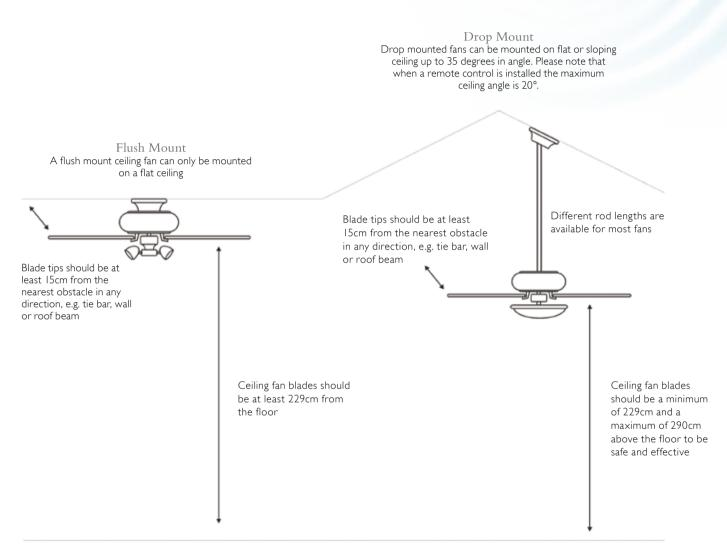
### Q. Why buy a Fantasia Fan?

- A. Fantasia fans can be more expensive than others on the market but this can be explained by their many superior qualities. The silicon steel motors are larger, meaning more air movement, and have double sealed bearings to ensure durability and quiet operation. All metal finishes are double lacquered to eliminate tarnishing and all fan motors are supplied with a 5–15 year warranty, depending on the range.
- Q. Do ceiling fans require any special wiring and are they difficult to fit?
- A. A fan with or without lights can be wired into an existing lighting circuit and is a simple DIY job. If you are in any doubt then consult a qualified electrician.
- Q. Are fans noisy and do they wobble?
- A. Some competitors' fans are noisy and wobble because they are made from lower quality materials. Fantasia fans run quietly and, even when fitted with a drop rod, are very stable.
- Q. How is the speed of the fan controlled?
- A. Fantasia fans have either a remote control, wall control or an integral pull switch to operate the forward and reverse speeds. If a fan does not have a pull cord then it will be supplied complete with a remote control as specified. All our pull cord operated fans can be upgraded to either a wall control or a remote control.
- Q. Can fans be operated from a wall control?
- A. Fantasia fans can be operated by either a single wall control or, if the fan has a light, a double wall control/dimmer. A standard dimmer switch cannot be used to adjust fan speeds. Note that wall controls cannot be used on DC motors.
- Q. What is the wattage of a fan motor?
- A. The power rating of our fan motors ranges from 30 watts (DC motors) to 75 watts. The average fan motor is 65 watts. Generally speaking, the larger the fan the higher the motor wattage.
- Q. How much does a fan cost to run?
- A. Fantasia fans run off the standard lighting circuit (5 amp) and are very economical to run, costing approximately 5p for 8 hours at high speed – less than a 100w light bulb. The winter setting on our fans re-circulates warm air trapped at ceiling level, eliminating cold spots and draughts and distributing room heat without creating a cooling draft. Used correctly, a fan can save as much as 10% on energy bills during winter months.
- Q. What is the minimum mounting height for a fan?
- A. The British Standards Institute recommends that the blades should be no less than 7ft 6" from the floor.

- Q. How do I work out the length of drop rod required when fitting the fan into a conservatory or high ceiling?
- A. The drop rod length is determined by the ceiling height. The optimum height from the floor to the blade is between 7ft6" and 9ft and flush mounted fans will require a conversion kit to fit a drop rod.
- Q. Can fans be installed on a sloping ceiling?
- A. Fans can be installed up to an angle of 35° (20° if a remote control is fitted). A minimum of 8" must be allowed between the tip of the blade and the slope of the ceiling, or any other obstruction.
- Q. Does the fan require any maintenance or cleaning?
- A. All Fantasia fans have permanently sealed bearings, double lacquered surfaces and do not require maintenance. An occasional light dusting with a soft cloth is all that is required although it is suggested that all fixings/screws are tightened annually. Do not use liquids or polishers on any part of your ceiling fan as this may cause damage.



## Measuring



To mount a ceiling fan in a conservatory, a 'Big Strip Fastener' maybe required. See page 55. To convert a flush mount fan to a drop mount fan, you will need a conversion kit.





Fantasia Distribution Ltd Unit B, The Flyers Way, Westerham, Kent TN16 IDE, United Kingdom T: +44 (0)1959 564440 F: +44 (0)1959 564829

info@fantasiaceilingfans.com twitter: @FansByFantasia facebook.com/FantasiaUK



www.fantasiaceilingfans.com